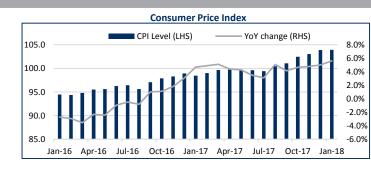
Economics Research – Lebanon Inflation Watch – January 2018

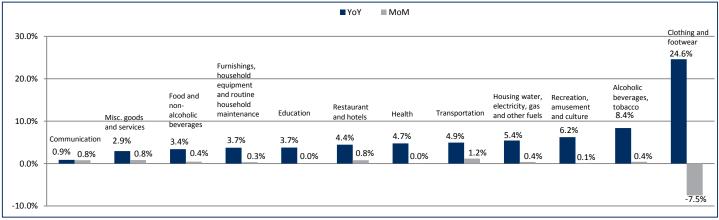
LEBANON'S CONSUMER PRICE INDEX (CPI) up +5.6% YoY in January 2018:

Lebanon's Consumer Price Index up +5.6% YoY to 103.93 in January 2018 from 98.47 in January 2017 and was slightly up +0.1% MoM (according to a revised version from CAS). The biggest drivers YoY were housing water, electricity, gas and other fuels which increased +5.4% (+0.4% MoM), clothing and footwear up +24.6% (-7.5% MoM), food and non-alcoholic beverages up +3.4% (+0.4% MoM) and transportation up +4.9% (+1.2% MoM).

According to the IMF, inflation in Lebanon was at +1.9% in 2014, -3.7% in 2015, -0.8% in 2016 and projected at +3.1% in 2017, +2.5% in 2018 and +2.0% in 2019 (using average consumer prices).



Change in CPI Components: January 2018



MONEY SUPPLY IN LEBANON

M3 increased +4.2% YoY and +1.0% MoM to LBP 208,613 billion (USD 138.4 billion) in December 2017. M3, a benchmark for broad money, is the sum of currency in circulation, sight and time deposits in Lebanese pounds and deposits in foreign currencies and other financial liabilities. Net foreign assets were down -1.1% YoY (+2.5% MoM), net claims on public sector were up +1.9% YoY (+1.0% MoM) and claims on private sector were up +6.2% YoY (+1.4% MoM).

CRUDE OIL SPOT PRICE

WTI Cushing spot price was up +22.6% YoY and +7.1% MoM to \$64.73 per barrel in January 2018. The WTI spot price measures the price of West Texas Intermediate oil on world markets. Brent spot price increased +24.0% YoY and +3.3% MoM to \$69.05 per barrel. WTI oil rallied in January helped by weaker US dollar and decreasing US crude inventories throughout the month. Saudi Arabia's energy minister's comment following OPEC meeting in Oman indicating that global oil producers would maintain their cooperation after agreement on oil supply cuts agreement also supported oil prices.

UN FOOD PRICE INDEX

UN Food Price Index decreased -2.9% YoY in January 2018 to 169.50 from 174.57 in January 2017 yet slightly increased +0.1% from its December value. The UN Food Price Index measures the price of global food staples. The price of dairy of sugar was down -30.4% YoY (-1.6% MoM) followed by the price of vegetable oils down -12.4% (+0.4% MoM), dairy down -6.8% (-2.4% MoM) while the price of cereals was up +6.3% (+2.5%) and meat was up +7.4% (+0.2% MoM).

US DOLLAR INDEX

US Dollar Index was down -10.4% YoY and -3.2% MoM to \$89.13 in January 2018. The US Dollar Index measures the value of the US dollar against a basket of the world's most widely held currencies. The US Dollar Index weakened in January on i) lower-than-expected US macro data, ii) political uncertainty and fears of US government shutdown as well as iii) comments by US Treasury Secretary Steve Mnuchin in Davos that a weaker US dollar would support US Trade balances.

Money Supply in Lebanon (Billion LBP)



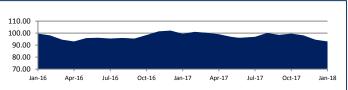
Crude Oil Spot Price (Dollars per Barrel)



UN Food Price Index



US Dollar Index





Contacts

Analyst: Nadine Mezher

Head of Research: Anna Maria Chaaraoui a.chaaraoui@ffaprivatebank.com

n.mezher@ffaprivatebank.com +961 1 985195

+961 1 985195

Sales and Trading, FFA Private Bank (Beirut) +961 1 985225

Sales and Trading, FFA Dubai Itd (DIFC) +971 4 3230300

FFA Private Bank s.a.l.

One FFA Gate - Marfaa 128 - Foch Street **Beirut Central District** PO Box 90-1283 - Beirut - Lebanon Tel: +961.1.985 195 Fax: +961.1.985 193 http://www.ffaprivatebank.com

FFA Dubai Ltd

Building 5 – Office 410 **Gate Precinct** Dubai International Financial Centre (DIFC) PO Box 506567 - Dubai - UAE Tel: +971.4.363 74 70 Fax: +971.4.363 74 71 http://www.ffadubai.com

Disclaimer

This document has been issued by FFA Private Bank ("FFA") for informational purposes only. It does not constitute an offer or a solicitation to buy or sell the securities mentioned or to participate in any particular trading or investment strategy. Although the information herein is believed to be reliable and has been obtained from sources believed to be reliable, FFA makes no guarantee or warranty to the accuracy and thoroughness of the information mentioned and accepts no responsibility or liability for damages incurred as a result of opinions formed and decisions made based on information or opinions presented in this document. FFA makes reasonable efforts to provide accurate information and projections. However, certain statements in this document may constitute forward-looking statements or statements which may be deemed or construed to be forward-looking statements. These forward-looking statements involve, and are subject to known and unknown risks, uncertainties and other factors which could cause the actual results, performance (financial or operating) or achievements to differ from the future results, performance (financial or operating) or achievements expressed or implied by such forward-looking statements. Therefore, FFA accepts no responsibility or liability for damages incurred as a result of opinions formed and decisions made based on these forward-looking statements, estimates and projections. The financial instruments discussed in this document may not be suitable for all investors and this document does not take into account particular investment objectives, financial situation or specific needs. Therefore, investors must make their own informed investment decisions. Investment transactions can lead to losses as a result of price fluctuations and other factors. One should therefore consider the appropriateness of the information provided herein in light of his own objectives, financial situation or needs before acting on the information. Opinions, estimates and projections expressed herein constitute the current judgment of the author as of the date of this document. They are subject to change without prior notice. FFA has no obligation to update, modify or amend this document or to otherwise notify a recipient thereof if any opinion, forecast, projection or estimate contained herein changes or subsequently becomes inaccurate.